IOWA COMMUNICATIONS NETWORK

CONSTRUCTION DRAWINGS FOR: RELOCATION OF ICN FIBER ALONG THE EAST/WEST RIGHT-OF-WAY OF MANUFACTORING DR BETWEEN VALLEY W DR AND S 17TH ST (CLINTON CO.)

PROJECT OVERVIEW:

EXISTING ICN CABLE IS IN CONFLICT ALONG MANUFACTURING DR FOR STREET IMPROVEMENT PROJECT IN CLINTON, IA. RELOCATE WILL CONSIST OF ONE NEW MIN. 1.25-IN CONDUIT PLACED FROM END TO END ROUGHLY 6100-FT ALONG WITH ONE NEW 48 ARMORED CABLED PULLED FROM END TO END.

RELOCATION WILL REQUIRE:

- PLACEMENT OF EIGHT (8) 24"x36"x30" TIER 22 HANDHOLES, SET WITH LIDS AT OR JUST BELOW GRADE
- PLACEMENT OF 6100-FT± OF NEW MIN OF 1.25-IN HDPE CONDUIT
- UTILIZE A TOTAL OF 114-FT OF EXISTING HDPE.
- TOTAL CABLE PULL INCLUDING SLACK ROUGHLY 6700-FT
- EACH CREEK (HARTS MILL CREEK AND MILL CREEK) POTENTIALLY HAS BEDROCK THAT WILL REQUIRE ALL
 TERRAIN HORIZONTAL DIRECTIONAL DRILLING MACHINE. TOTAL DISTANCE ROUGHLY 400-FT. NO OTHER KNOWN
 AREAS OF BEDROCK THROUGHOUT THE PROJECT
- COORDINATE WITH SPLICER TO MINIMIZE TIME TRENCHES ARE OPEN
- •• SECURELY FENCE OFF ANY OPEN TRENCHES
- AFTER SPLICING CUT-OVER, BACKFILL AND TAMP ALL EXCAVATED AREAS
- RESTORE RIGHT-OF-WAY PER DOT REQUIREMENTS. INCLUDING RE-SEEDING WHERE NEEDED
- SET ICN WARNING MARKERS AT EDGE OF RIGHT-OF-WAY LINE. PERPENDICULAR TO HANDHOLES

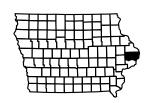
CONTACTS*					
COMPANY	TYPE	NAME	PHONE	EMAIL	
Iowa Communications Network (ICN)	OSP Engineer	Chris Harris	515-725-8925	chris.harris@iowa.gov	
Iowa Communications Network (ICN)	ICN Materials	Paul Damge	515-725-4749	paul.damge@iowa.gov	
Fiber Network Services (FNS)	Splicing Coordination	NOC OSP	515-725-7423	icnnocosp@iowa.gov	

*THIS CONTACT LIST IS NOT ALL-INCLUSIVE. CONTRACTOR IS RESPONSIBLE FOR REQUESTING LOCATES OF ALL UTILITIES.

PROJECT LOCATION



PROJECT LOCATION-



	SHEET INDEX				
1	TITLE PAGE (THIS SHEET)				
2	ICN GENERAL NOTES				
3	MATERIALS				
4	CONSTRUCTION DRAWING PAGES 1-11				



ICN CABLE RELOCATION CLINTON — MANUFACTORING DR						
				IOWA COMMUNICATIONS NETWORK 400 EAST 14TH STREET GRIMES STATE OFFICE BUILDING DES MOINES, IOWA 50319 ICN © 2021, COPY WITH PERMISSION		
SCALE: NONE SIZE: 11 x 17 TI		TITLE PAGE	PAGE - OF -			

STANDARD INSTALLATION REQUIREMENTS:

GENERAL REQUIREMENTS:

- 1. THE CONTRACTOR SHALL POTHOLE ALL EXISTING UTILITIES.
- PROVIDE THE OWNERS OF ANY NATURAL GAS UTILITY 48 HOURS ADVANCE NOTICE THAT WORK IS SCHEDULED IN THE VICINITY OF THEIR LINES/MAINS SO THAT THEY CAN PROVIDE STANDBY AND PROTECT SERVICES
- 3. MAINTAIN PROOF OF NOTIFICATION TO AND RECEIPT OF NOTIFICATION BY THE GAS UTILITY.
- 4 PERMITS AND COORDINATION
- 4.1. SECURE ALL NECESSARY STATE AND LOCAL (CITY, COUNTY, ETC.) PERMITS, PUBLIC OR PRIVATE EASEMENTS, FACILITY PERMITS, USAGE PERMITS, AND ANY OTHER PERMIT REQUIRED BY AN AUTHORITY HAVING JURISDICTION (AHJ).
- 4.2. ICN WILL OBTAIN AND PROVIDE COPIES OF IDOT PERMITS.
- 4.3. IF PERMITS ARE REQUIRED TO BE IN THE NAME OF THE OWNER RATHER THAN THE CONTRACTOR, THE CONTRACTOR SHALL PREPARE THE PERMIT FOR THE OWNER'S SIGNATURE.
- 4.4. COORDINATE INSTALLATION WITH ALL OWNERS AND AHJ OVER THE ROUTE, THE FIBER, RIGHT-OF-WAY AND BUILDINGS IN WHICH END POINTS WILL BE LOCATED.
- 4.5. FAILURE TO COORDINATE WITH THE AHJ AND TO OBTAIN ALL NECESSARY PERMITS IS AT THE PERIL OF THE CONTRACTOR.
- 4.6. RIGHT-OF-WAY PERMIT FEES ARE AN AUTHORIZED EXTRA ABOVE THE QUOTED BID PRICE. EXCAVATION PERMITS SHALL BE BY THE CONTRACTOR.
- 4.7. ENSURE ALL FACILITIES ARE PLACED WITHIN THE PUBLIC RIGHT-OF-WAY.
- 5. ENSURE THAT PERSONNEL WORKING IN THE ROW ARE EQUIPPED WITH AND USE PROPER SAFETY
- 6. ALL TOOLS AND TEST EQUIPMENT REQUIRED TO DO A PROJECT SHALL BE PROVIDED BY THE CONTRACTOR OR ITS SUBCONTRACTOR(S). SECURITY OF TOOLS AND TEST EQUIPMENT SHALL BE THE RESPONSIBILITY OF EACH WORKER. THE ICN SHALL NOT BE RESPONSIBLE FOR THE SECURITY OF ANY PROPERTY LEFT ON ICN'S PROPERTY OR ON PROPERTY CONTROLLED BY THE ICN OR THE STATE OF IOWA.
- 7. CONTRACTOR SHALL BE RESPONSIBLE FOR INSTRUCTING ITS EMPLOYEES IN SAFETY MEASURES CONSIDERED APPROPRIATE FOR THE JOB. IN ADDITION, THE CONTRACTOR SHALL NOT PERMIT PLACING OR USE OF TOOLS OR MATERIALS IN TRAFFIC LANES OR OTHER LOCATIONS. THE TOOLS OR MATERIALS SHALL NOT BE PLACED IN SUCH A MANNER SO AS TO CREATE SAFETY HAZARDS TO STATE EMPLOYEES. CONTRACTING AGENCY EMPLOYEES. THE PUBLIC OR THEMSELVES.
- 8. EXCAVATIONS AND TRENCHES: THE ICN REQUIRES ALL OPEN EXCAVATIONS OR TRENCHES TO BE MONITORED AND ATTENDED TO DURING CONSTRUCTION PER. THE ICN REQUIRES ALL OPEN EXCAVATIONS AND TRENCHES BACKFILLED THE SAME DAY. IF THE CONTRACTOR IS REQUIRED TO LEAVE AN EXCAVATION OR TRENCH OPEN, THEN THE CONTRACTOR SHALL PROPERLY FENCE AND/OR COVER THE EXCAVATION FOR SAFETY. CONTRACTOR SHALL FOLLOW ALL OSHA REQUIREMENTS FOR EXCAVATION AND TRENCH SAFETY.
- 9. CONTRACTOR AND ITS EMPLOYEES SHALL COMPLY WITH ALL OSHA REGULATIONS. THE CONTRACTOR SHALL COMPLY WITH ALL APPLICABLE STATE AND FEDERAL LAWS.
- 10. CONTRACTOR SHALL COMPLY WITH ALL IOWA ONE CALL REQUIREMENTS AS PROVIDED BY IOWA CODE, CHAPTER 480
- 11. PROVIDE ALL LABOR AND SUPERVISION FOR THE PROJECT.
- 12. PROVIDE AND INSTALL MATERIALS NEEDED TO RESULT IN A FULLY FUNCTIONAL SYSTEM MEETING ICN STANDARDS, WHETHER OR NOT THE MATERIALS OR METHODS ARE SPECIFICALLY MENTIONED IN THIS DOCUMENT. SEE THE LIST OF ICN-FURNISHED MATERIALS.
- 13. INSTALL CABLE ROUTE MARKERS FURNISHED BY ICN. WHERE POSSIBLE, INSTALL MARKERS ADJACENT TO POLES, BUILDINGS OR IN OTHER PROTECTED AREAS.
- 14. A COPY OF THIS SCOPE OF WORK AND THE ENGINEERING PLAN FOR THIS PROJECT SHALL BE ON SITE AND AVAILABLE ANY TIME WORK IS BEING PERFORMED. FAILURE TO HAVE THE REQUIRED DOCUMENTS ON SITE MAY RESULT IN ICN REQUIRING THE CONTRACTOR TO STOP WORKING UNTIL THE REQUIRED DOCUMENTS ARE ON-SITE.
- 15. SUBCONTRACTORS SHALL MEET THE SAME QUALIFICATIONS STATED FOR CONTRACTORS. CONTRACTOR SHALL OBTAIN APPROVAL OF THE CONTRACTING AGENCY'S PROJECT MANAGER PRIOR TO USING A SUBCONTRACTOR ON ANY PROJECT.
- 16. RESTORE ALL DAMAGE TO PRIVATE PROPERTY, RIGHT-OF-WAY, ICN PROPERTY, AND ANY OTHER PROPERTY DAMAGED IN THE COURSE OF THE WORK.
- 16.1.ANY DISRUPTION OF GRASS IN AN INDIVIDUAL'S YARD OR IN A PRIVATE MAINTAINED AREA OF THE PUBLIC RIGHT OF WAY (THE AREA BETWEEN THE SIDEWALK AND THE STREET CURB) MUST BE RESTORED THROUGH RE-SODDING. ANY DISRUPTION OF THE GRASS IN THE MEDIAN WAY OR AN UNIMPROVED SHOULDER MUST BE RESTORED EITHER THROUGH RE-SODDING OR RE-SEEDING AS REQUIRED BY THE ROW OWNER.
- 16.2. AREAS SHALL BE RESTORED TO ORIGINAL OR BETTER CONDITION.
- 16.3. DIRT SHALL BE MECHANICALLY COMPACTED AROUND HANDHOLES AND PITS
- 16.4. LAWNS SHALL BE SODDED WITH LIKE GRASS.
- 16.5. CONTRACTOR IS RESPONSIBLE FOR WATERING THE SOD UNTIL IT HAS KNITTED TO THE GROUND BENEATH
- 16.6.ALL DEBRIS SHALL BE REMOVED FROM THE CONSTRUCTION AREAS INCLUDING BUT NOT LIMITED TO: CONSTRUCTION MATERIALS, TRASH, LARGE OBJECTS OR STONES WITHIN BACKFILLED AREAS, ETC.

DUCT INSTALLATION REQUIREMENTS

- 1. HDPE DUCT SHALL BE NO LESS THAN 48 INCHES DEEP.
- 2. DUCT SHALL BE INSTALLED IN THE PUBLIC RIGHT-OF-WAY.
- WHEN CROSSING A HIGHWAY IN DOT RIGHT-OF-WAY, DUCT SHALL BE NO LESS THAN 48 INCHES BELOW
 GRADE UNDER THE ROADWAY AND SHOULDERS. HDPE MAY BE USED UNDER THE ROADWAY AND
 SHOULDERS IF INSTALLED AT A MINIMUM DEPTH OF 48".
- 4. SHOULD IT BE NECESSARY TO CROSS PRIVATE PROPERTY, THE CONTRACTOR MAY APPLY TO THE ICN FOR AN EXCEPTION, AND REQUEST PERMISSION TO SECURE AN EASEMENT. THE EASEMENT IS REQUIRED TO BE IN THE NAME OF ICN AND THE CONTRACTOR SHALL HAVE THE EASEMENT PREPARED BY A LAND SURVEYOR LICENSED IN THE STATE OF IOWA. CONTRACTOR SHALL BE RESPONSIBLE FOR ALL FEES UNLESS PREVIOUSLY AUTHORIZED BY THE ICN.
- 5. AT THE CONCLUSION OF THE PROJECT, PROVIDE AND LEAVE A PULL ROPE IN ALL DUCTS, CONDUITS AND PATHWAYS, INCLUDING INDOOR, OUTDOOR, NEW AND EXISTING.
- 6. DIRT SHALL BE MECHANICALLY COMPACTED AT ALL DUCT SPLICES, BORE PITS AND AROUND HANDHOLES
- GROUND SHALL BE RESTORED TO THE CONDITION FOUND PRIOR TO CONSTRUCTION AND DEBRIS REMOVED PRIOR TO SODDING OR SEEDING.
- 8. ALL CONDUITS SHALL BE PLUGGED VIA DUCT SEAL OR OTHER METHOD UPON COMPLETION OF CABLE INSTALLATION
- IF SCHEDULE 40 PVC CONDUIT IS UTILIZED, ALL ANGLES (45, 90 DEGREE OR OTHER) REQUIRE FITTINGS TO LONG SWEEP TO ACCOMMODATE MINIMUM CABLE BEND RADIUSES.
- 10. THE ICN REQUIRES PICTURES BY THE CONTRACTOR AND/OR ON- SITE INSPECTION BY ICN STAFF PRIOR TO COMPLETION OF THE PROJECT WHERE PIPE AND FITTINGS ARE NOT EXPOSED; I.E. UNDERGROUND, BEHIND A WALL, ETC.

HANDHOLE REQUIREMENTS

- INSTALL HANDHOLES SO THAT THE LID IS LEVEL AND FLUSH WITH THE SURROUNDING NATURAL GRADE.
 THE LID SHALL NOT EXTEND ABOVE THE SURROUNDING NATURAL GRADE.
- 2. PROVIDE 1/4" OPENING HARDWARE CLOTH TYPE SCREEN WIRE BELOW THE HANDHOLE.
- 3. PROVIDE 5-6 INCHES OF 3/4" CRUSHED ROCK BELOW THE HANDHOLE. ROCK SHALL BE COMPACTED. GRAVEL SHALL EXTEND A MINIMUM OF 6 INCHES BEYOND THE OUTSIDE WALLS OF THE HANDHOLE. DO NOT USE PEA GRAVEL OR OTHER ROUND STONE.
- 4. DO NOT PLACE GRAVEL INSIDE HANDHOLE ABOVE THE HARDWARE CLOTH.
- 5. CONDUIT SHALL EXTEND A MINIMUM OF 6" ABOVE THE HARDWARE CLOTH/GRAVEL.
- 6. FAILURE OF THE CONTRACTOR TO INSTALL HANDHOLES AS SPECIFIED WILL CAUSE THE CONTRACTOR TO RETURN AND RE-INSTALL THE HANDHOLE ACCORDING TO THIS SPECIFICATION BEFORE PAYMENT FOR THE PROJECT IS MADE.
- 7. HANDHOLE INSTALLATIONS SHALL FOLLOW ICN STANDARD TYPICAL INSTALLATION; SEE TYPICAL DRAWING

FIBER INSTALLATION REQUIREMENTS

- 1. INSTALL FIBER ACCORDING TO INDUSTRY "BEST PRACTICES"
- 2. THE CONTRACTOR SHALL NOT VIOLATE THE MANUFACTURER'S MINIMUM INSTALLATION BEND RADIUS WHEN THE CABLE IS UNDER TENSION, OR THE MINIMUM INSTALLED BEND RADIUS.
- 3. TO PREVENT EXCEEDING THE MANUFACTURER'S MAXIMUM PULLING TENSION DURING INSTALLATION OF THE FIBER OPTIC CABLE, THE CONTRACTOR SHALL USE A "BREAK-AWAY" PULLING SWIVEL WHEN INSTALLING CABLE.
- 4. THE "BREAK-AWAY" FUNCTION SHALL ACTIVATE AT OR BELOW THE MAXIMUM PULLING TENSION SPECIFIED BY THE CABLE MANUFACTURER.
- 5. THE CONTRACTOR SHALL TEST ALL STRANDS OF THE FIBER, ON THE REEL, PRIOR TO BEGINNING FIBER INSTALLATION. CONFIRM THAT ALL STRANDS MEET MANUFACTURER'S LOSS SPECIFICATIONS.
- 6. THE CONTRACTOR SHALL FIELD VERIFY ALL LENGTHS AND EXISTING CONDITIONS PRIOR TO STARTING CONSTRUCTION.
- 7. SLACK LOOPS IN HANDHOLES SHALL BE COILED, INSTALLED, AND SECURED TO AVOID DAMAGE TO THE COIL AND NOT INTERFERE WITH LIDS.
- 8. SLACK LOOPS AT SPLICES SHALL BE COILED TO MATCH THE EXISTING FIBER CABLE TAILS AND ALLOWANCE FOR SPLICE PREPARATION.
- ICN FIBER IN ALL HANDHOLES SHALL BE LABELED WITH ICN WRAP AROUND CABLE TAGS OR OTHER LABELED CABLE TAGS.

BUILDING ENTRY REQUIREMENTS

- 1. WEATHER-SEAL ALL PENETRATIONS.
- 2. USE MORTAR OR SIMILAR CEMENT TO SEAL PENETRATION OF BRICK OR CEMENT BLOCK.
- 3. FIRESTOP PENETRATIONS OF ANY FIRE-RATED FLOOR, WALL OR CEILING
- 4. REPLACE THE FIRESTOP MATERIAL IN ANY EXISTING FIRESTOPPED PENETRATION USED BY THE CONTRACTOR.
- 5. ALL OUTDOOR CONDUITS, OF ANY LENGTH, SHALL BE GALVANIZED IRON PIPE (GIP). EMT, PVC AND PLASTIC ARE PROHIBITED.
- 6. IMMEDIATELY UPON INSTALLATION, SEAL THE ENDS OF ALL DUCTS WITH DUCT SEAL OR EXPANSION FOAM TO PREVENT SILTATION OR FILLING WITH MOISTURE. THIS APPLIES TO BOTH NEW AND EXISTING DUCTS.
- 7. AT THE CONCLUSION OF THE PROJECT, ENSURE THAT A PULL ROPE IS LEFT IN ALL PATHWAYS, BOTH INSIDE AND OUTSIDE, NEW AND EXISTING.

LOCATE FACILITY REQUIREMENTS

- 1. TRACER WIRE SHALL BE CONTINUOUS.
- SPLICES IN THE TRACER WIRE ARE NOT ALLOWED. IF TRACER WIRE IS ACCIDENTALLY SEVERED, REQUEST PERMISSION FROM ICN TO SPLICE.
- 3. WIRE SPLICES ONLY IN HANDHOLES.
- 4. USE EITHER AN EPOXY SPLICE KIT, SCOTCH 3M 3832 OR A MOLEX PERMASEAL BUTT SPLICE. 10-12 GA. SPLICE MATERIALS SHALL BE DESIGNED FOR UNDERGROUND APPLICATIONS.
- 5. LEAVE THE WIRE SPLICE VISIBLE IN THE HANDHOLE.
- 6. ROUTE A GROUND WIRE FROM THE GROUND INSIDE THE BUILDING, THROUGH THE ENTRY TO THE TII 163 TERMINAL.
- 7. SECURE ALL RISER CONDUITS WITH 3 EACH TWO-HOLE CONDUIT STRAPS.
- 8. WIRE THE PEDESTAL/TERMINAL SO THAT LOCATES MAY BE PERFORMED IN ANY DIRECTION AND FROM THE FAR END.
- 9. DO NOT LEAVE ANY EXPOSED TRACER WIRE OR GROUND WIRE.
- 10. PERMANENTLY GROUND THE TRACER WIRE AT THE HANDHOLE ON THE FURNISHED GROUND ROD
- 11. AT THE CONCLUSION OF THE PROJECT LEAVE THE TRACER WIRE SHIELD SHORTED TO GROUND IN THE LOCATE TERMINAL.
- 12. USE TRACER WIRE THAT IS RATED FOR DIRECT BURIAL WHERE REQUIRED. TRACER WIRE SHALL BE #12 AWG, SOLID HF CCS 30 MIL HDPE HIGH FLEX TRACER WIRE: EITHER SOLID COPPER OR COPPER CLAD STEFI
- LABEL ALL WIRES IN THE LOCATE TERMINAL/PEDESTAL/TRIVIEW. (I.E. "GROUND", "FACING DMACC", "FACING NORTH" ETC.)
- 14. FAILURE TO LABEL THE LOCATE WIRES WILL CAUSE THE CONTRACTOR TO RETURN AND PROPERLY LABEL THE WIRES BEFORE PAYMENT FOR THE PROJECT IS MADE.
- 15. BOND TRACER WIRE(S) WITHIN SPLICE ENCLOSURES UTILIZING A $\underline{\text{3M 4460-D}}$ FO SHIELD BONDING KIT.
- 16. ROUTE TRACER WIRE(S) OUT OF SPLICE ENCLOSURE THROUGH A SINGLE PORT UTILIZING A <u>FOSC</u> CLOSURE SEALING KIT.
- AT SPLICE LOCATIONS WITH NO LOCATE PEDESTAL, TRACER WIRES SHALL BE BONDED TOGETHER, WITHIN THE SPLICE ENCLOSURE.
- 18. AT EACH END OF ANY TRACER WIRE, USE APPROPRIATE-SIZED RING TERMINAL (CRIMP) CONNECTORS USING APPROPRIATE CRIMP TOOL; OR CREATE A WIRE EYELET AS PER TYPICAL INSTALLATION OF TRI-VIEW LOCATE PEDESTAL DETAIL.

DELIVERABLES/ACCEPTANCE:

- 1. CONTRACTOR SHALL PROVIDE CONSTRUCTION REDLINE AS-BUILTS WITH:
- 1.1. OFFSETS TO FIXED OBJECTS TO THE CABLE/CONDUIT RUNNING LINE, HANDHOLES AND NEW FACILITIES.
- 1.2. METER MARKS OF CABLE INSTALLATIONS AT HANDHOLE ENTRY/EXIT, SPLICE LOCATIONS, BUILDING ENTRIES, ETC.
- 1.3. DEPTHS OF CABLE AND/OR CONDUIT INSTALLATION.
- 1.4. ONE ORIGINAL SET OF AS-BUILT DRAWINGS MUST BE PROVIDED WITHIN TWO (2) WEEKS AFTER COMPLETION OF CONSTRUCTION FOR THE ICN MANAGEMENT RECORDS. REDLINE AS-BUILT DRAWINGS MUST BE COMPLETE.
- CONTRACTOR SHALL PROVIDE SPLICING REDLINE OF ALL SPLICING COMPLETED AND VALIDATION THAT THE SPLICE PLAN WAS FOLLOWED.
- 3. CONTRACTOR IS RESPONSIBLE TO LOCATE FIBER UNTIL ACCEPTANCE BY THE ICN. ACCEPTANCE INCLUDES:
- 3.1. SUBMISSION OF CONSTRUCTION AND SPLICING RED LINE DRAWINGS BY CONTRACTOR.
- 3.2. ASSIGNMENT OF LINK NUMBER BY THE ICN (IF APPLICABLE).
- 3.3. SUBMISSION OF FINAL AS BUILT DRAWING BY THE ICN TO THE ICN NETWORK MAINTENANCE PROVIDER
- 3.4. SUBMISSION TO IOWA ONE CALL AND THE ICN NETWORK MAINTENANCE PROVIDER'S CONTRACT LOCATER.
- 3.5. THE MEASUREMENTS IN THE STATEMENT OF WORK ARE ESTIMATES AND NEED TO BE VERIFIED BY THE CONTRACTOR.
- 4. ONLY WRITTEN MODIFICATIONS TO THIS SCOPE OF WORK ARE BINDING VERBAL CHANGES TO THIS SCOPE OF WORK BY ANY PERSON OR PERSONS ARE NOT BINDING, UNLESS CONFIRMED IN WRITING.
- 5. FINAL PAYMENT WILL NOT BE PROCESSED UNTIL ALL DELIVERABLES ARE RECEIVED AND ACCEPTED.



ICN CABLE RELOCATION
CLINTON - MANUFACTORING DR

IOWA COMMUNICATIONS NETWORK
400 EAST 14TH STREET
GRIMES STATE OFFICE BUILDING
DES MOINES, IOWA 60319
ICN © 2021, COPY WITH PERMISSION

SCALE: NONE SIZE: 11 x 17 ICN GENERAL NOTES PAGE - 0F -

ITEM	ICN PART NUMBER -	QTY .r	NOTES -
ICN PROVIDED MATERIALS			
TriView Warning Marker 78" with Orange Cap (with 3 decals - part number SD-9007K)	TVFL7800	8	
450A (with lug) FOSC450-A4-4-NT-0-A1V CLOSURE W/ GROUNDING & STD BSKFOR LT FI	FOSC450-A4-4-NT-0-A1V	2	Stock Item
A TRAY 12 FOSC-ACC-A-TRAY-12 TRAY WITH 12 FUSION SPLICE HOLDER	497817-000	2	BS case
FOSC Closure Sealing Kit FAK-MULDRP-45-4P/CBL-ATT	1F6818-000	1	
3M Scotchlok Shield Bond Connector 4460-D	4460-D	4	
CONTRACTOR PROVIDED MATERIALS*		Χ	
HDPE Conduit (13.5 SDR)	Size (2", 1.25", etc)	6100'	
24" X 36" X 30" TD handhole w/ 20T lid TIER 15 (Martin or New Basis)		8	
48 strand Armored SM fiber		7000'	

ESTIMATE OF QUANTITIES						
ITEM NO.	ITEM	UNIT	PLANNED TOTOAL			
1						
2						
3						
4						
5						
6						
7						
8						
9						
10						
11						
12						
13						
14						
15						

NOTE ON HDPE CONDUIT AND SPLICES:

- 1. HDPE SHALL BE ORANGE SMOOTH WALL SDR 13.5
- 2. DUCT SPLICES SHALL BE MADE OF THE FOLLOWING (IN ORDER OF PREFERENCE.)
 - -ELECTROFUSION
 - -CRIMP ON
 - -CLAMP ON / BOLT ON (SPLIT COUPLINGS)
 - -PUSH ON

3. ALL SPLICES SHALL BE AIR AND WATER TIGHT

- 4. DUCT SPLICES SHALL BE OF A TYPE MADE SPECIFICALLY FOR JOINING HDPE CONDUIT
- 5. ALL DUCT SPLICES SHALL BE MADE IN SUCH MANNER AS TO ALLOW CONTINUOUS PULLING OF CABLE THROUGH DUCT.

NOTE ON OSP FIBER CABLE

Single Mode, Single Armor, Gel Free, Loose Tube OSP cable (12-strand minimum, refer to Materials) Tensile Strength: 600 lb short term
Attenuation: 0.35/0.25 dB at 1310/1440 nm

NOTE ON HANDHOLE(S):

Polymer Concrete (Quazite, New Basis, Martin, e.g.) 24"x36"x30" Tier 15
Hybrid Polymer Concrete - Fiberglass (Oldcastle FRP, e.g.) 24"x36"x30" Tier 15

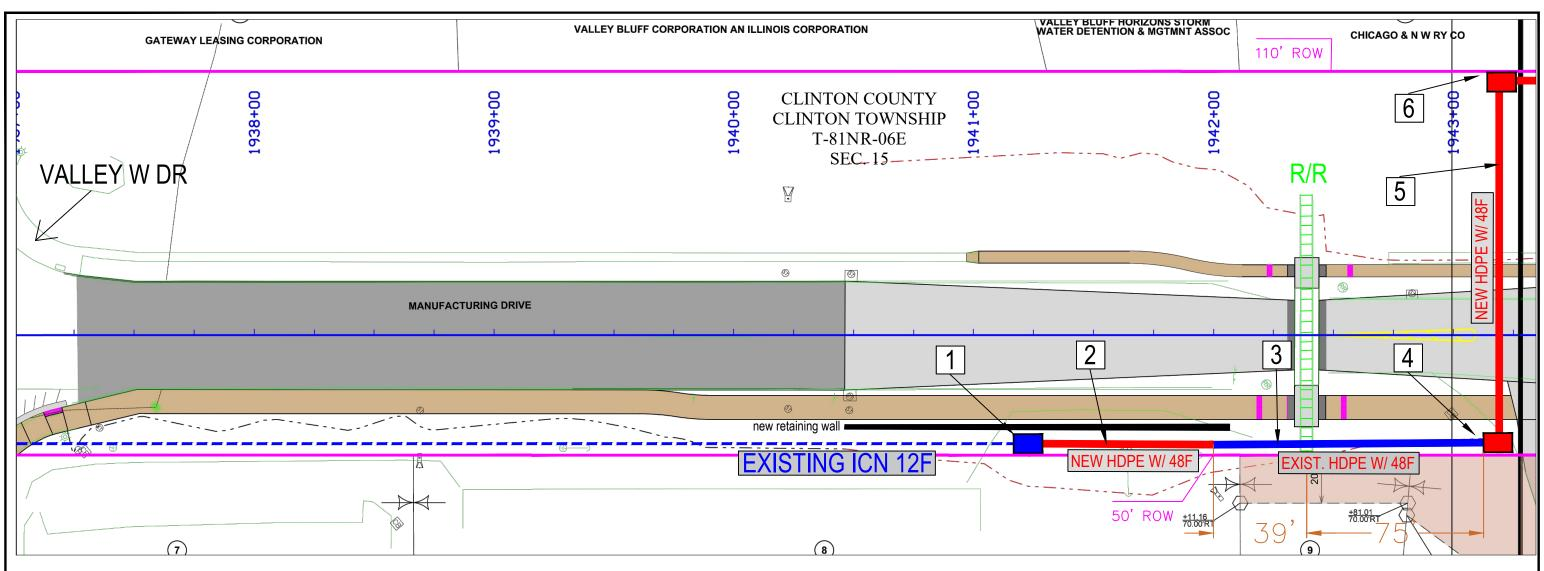
*NOTE ON CONTRACTOR PROVIDED MATERIAL(S):

Contractor shall supply all other materials required for proper installation, including but not limited to: HDPE, Duct Splices, Grounding and Tracer Wires, Rock, Wire Mesh, etc.

ANY EXCEPTIONS MUST BE AGREED UPON IN WRITING PRIOR TO CONSTRUCTION.



		ELOCATION MANUFACTOR	RING DR		. Aprillation and the second and the
				IOWA COMMUNICATI 400 EAST 14TH S GRIMES STATE OFFIC DES MOINES, IOW ICN © 2021, COPY WITH	TREET E BUILDING /A 50319
SCAL	E: NONE	SIZE: 11 x 17	MATERIALS	-	PAGE - OF -



- 1. STA. 1941+25: EXISTING ICN HANDHOLE (ALREADY AT GRADE) START OF NEW 48F CABLE PULL. (SPLICE POINT)
- 2. STA. 1941+25 TO 1942+00: OPEN TRENCH IN 75' SECTION OF NEW HDPE FROM EXIST. DUCT (STARTING 39' SOUTH OF RR TRACKS) TO EXISTING ICN HANDHOLE.
- STA. 1942+00 TO 1943+20: EXISTING ICN DUCT UNDER RR TRACKS PULL THROUGH NEW 48F AND COUPLE EXIST./NEW HDPE AFTER SPLICE IS COMPLETE.
- 4. STA. 1943+20: (EAST) PLACE 24X36X30 HANDHOLE WITH LID AT GRADE SET MARKER (ASSIST HH)
- STA. 1943+20: (EAST) DIRECTIONALLY BORE TO 1943+20 WEST SIDE OF MANUFACTURING DR.
- 6. STA. 1943+20: (WEST) PLACE 24X36X30 HANDHOLE WITH LID AT GRADE SET MARKER (ASSIST HH)

CONDUIT NOTES:

- HDPE SHALL BE ORANGE SMOOTH WALL SDR 13.5, MINIMUM 1.25-IN
- SEE ENGINEERING PLANS FOR SPECIAL DEPTH REQUIREMENTS AND ALL OTHER AREAS PLACE 36-TO-42 INCHES DEEP..
- PULL HDPE INTO HANDHOLE PER TYPICAL DRAWING
- OVERALL TOTAL NEW HDPE 6100-FT & UTILIZE A TOTAL OF 114-FT OF EXISTING HDPE

CABLE NOTES:

• PULL THROUGH ONE NEW 48 ARMORED CABLE FROM END TO END. LEAVE 100-FT COILS IN EACH SPLICE POINT HANDHOLES AND 50-FT COILS IN ASSIST HANDHOLES.

LEGEND EXISTING ICN FIBER EXISTING ICN DUCT PROPOSED ICN DUCT TO BE ABANDONED EXISTING ICN HANDHOLE PROPOSED ICN HANDHOLE RIGHT-OF-WAY



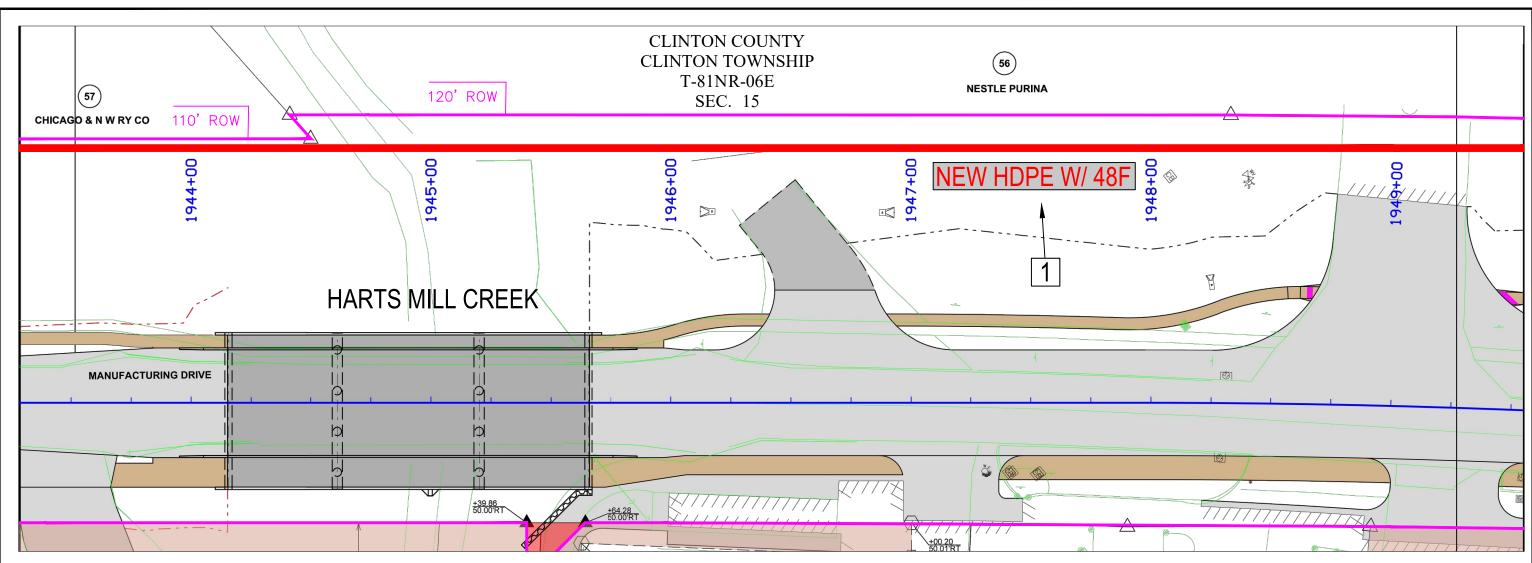


CONSTRUCTION DOCUMENT

ICN CABLE RELOCATION CLINTON - MANUFACTORING DR ICN CABLE RELO 9-22-23

SCALE: 1" = 100' SIZE: 11 x 17 CONSTRUCTION

IOWA COMMUNICATIONS NETWORK 400 EAST 14TH STREET GRIMES STATE OFFICE BUILDING DES MOINES, IOWA 50319



1. CONTINUE 1.25-IN HDPE/CABLE PLACEMENT

ADDITIONAL NOTES:

HARTS MILL CREEK POTENTIALLY HAS BEDROCK. MAINTAIN 5-FT DEPTH BELOW FLOW LINE OF CREEK. SEE BRIDGE PLANS ATTACHED

CONDUIT NOTES:

- HDPE SHALL BE ORANGE SMOOTH WALL SDR 13.5, MINIMUM 1.25-IN
- SEE ENGINEERING PLANS FOR SPECIAL DEPTH REQUIREMENTS AND ALL OTHER AREAS PLACE 36-TO-42 INCHES DEEP..
- PULL HDPE INTO HANDHOLE PER TYPICAL DRAWING
- OVERALL TOTAL NEW HDPE 6100-FT & UTILIZE A TOTAL OF 114-FT OF EXISTING HDPE

CABLE NOTES:

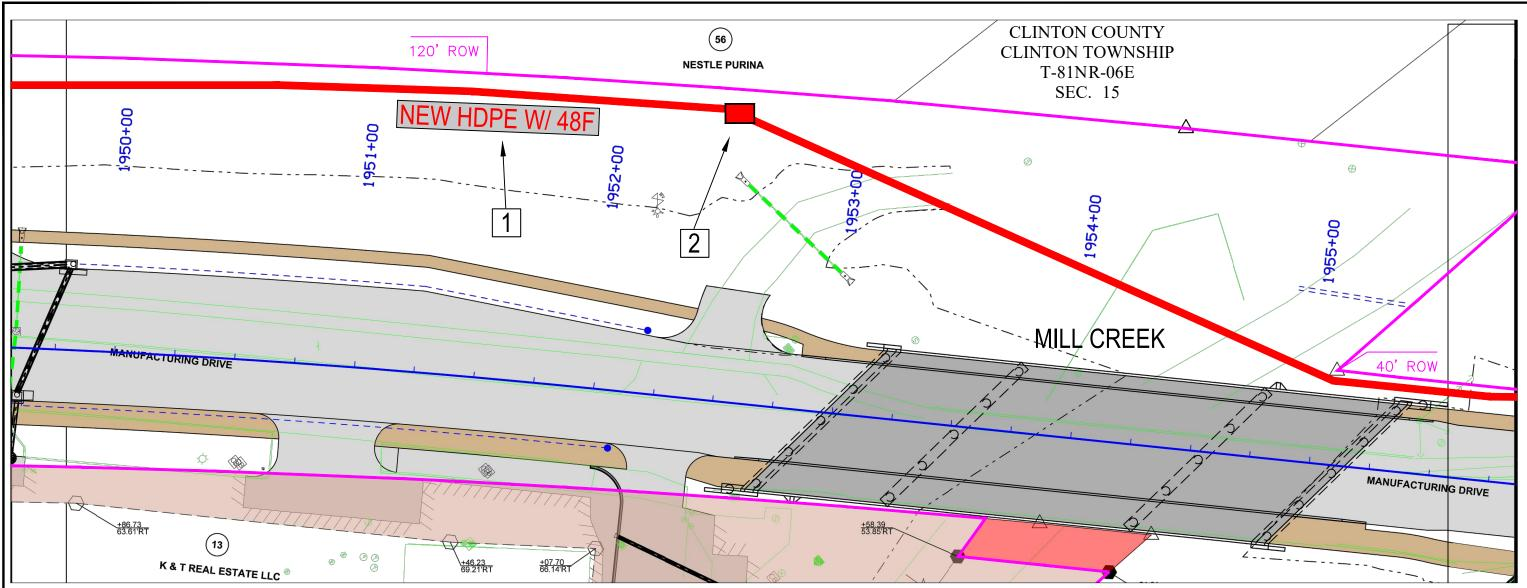
• PULL THROUGH ONE NEW 48 ARMORED CABLE FROM END TO END. LEAVE 100-FT COILS IN EACH SPLICE POINT HANDHOLES AND 50-FT COILS IN ASSIST HANDHOLES.



<u>LEGE</u>	<u>ND</u>
EXISTING ICN FIBER	
EXISTING ICN DUCT	
PROPOSED ICN DUCT	
TO BE ABANDONED	
EXISTING ICN HANDHOL	.E 💻
PROPOSED ICN HANDH	OLE 📕
RIGHT-OF-WAY	Δ



	001131		DOCCIVILIAI		
ICN	CABLE RELOCATION				
CLINTON — MANUFACTORING DR					
1	ICN CABLE RELO	9-22-23	IOWA COMMUNICATIONS NETWORK		
2			400 EAST 14TH STREET		
3			GRIMES STATE OFFICE BUILDING DES MOINES. IOWA 50319		
4			ICN © 2023, COPY WITH PERMISSION		
SCAL	E; 1" = 100' SIZE; 11 x 17	CONSTRUCTION	PAGE 2 OF 11		



- 1. CONTINUE 1.25-IN HDPE/CABLE PLACEMENT
- 2. STA. 1952+50: PLACE 24x36x30 HANDHOLE WITH LID AT GRADE. (ASSIST HANDHOLE)

ADDITIONAL NOTES:

MILL CREEK BOTTOM POTENTIALLY HAS BEDROCK. MAINTAIN 5-FT DEPTH BELOW FLOW LINE OF CREEK. SEE BRIDGE PLANS ATTACHED

CONDUIT NOTES:

- HDPE SHALL BE ORANGE SMOOTH WALL SDR 13.5, MINIMUM 1.25-IN
- SEE ENGINEERING PLANS FOR SPECIAL DEPTH REQUIREMENTS AND ALL OTHER AREAS PLACE 36-TO-42 INCHES DEEP..
- PULL HDPE INTO HANDHOLE PER TYPICAL DRAWING
- OVERALL TOTAL NEW HDPE 6100-FT & UTILIZE A TOTAL OF 114-FT OF EXISTING HDPE

CABLE NOTES:

• PULL THROUGH ONE NEW 48 ARMORED CABLE FROM END TO END. LEAVE 100-FT COILS IN EACH SPLICE POINT HANDHOLES AND 50-FT COILS IN ASSIST HANDHOLES.



			CONST	RUCTION	I DOCUMENT	
ICN CABLE RELOCATION						
CLINTON - MANUFACTORING DR						
	1	ICN CA	BLE RELO	9-22-23	IOWA COMMUNICATIONS NETWO	
	2				400 EAST 14TH S	
	3				GRIMES STATE OFFIC DES MOINES, IOW	
	4				ICN © 2023, COPY WITH	
	SCAL	E: 1" = 100'	SIZE: 11 x 17	CONSTRUCTION		PAGE 3 OF 11

LEGEND

EXISTING ICN FIBER EXISTING ICN DUCT

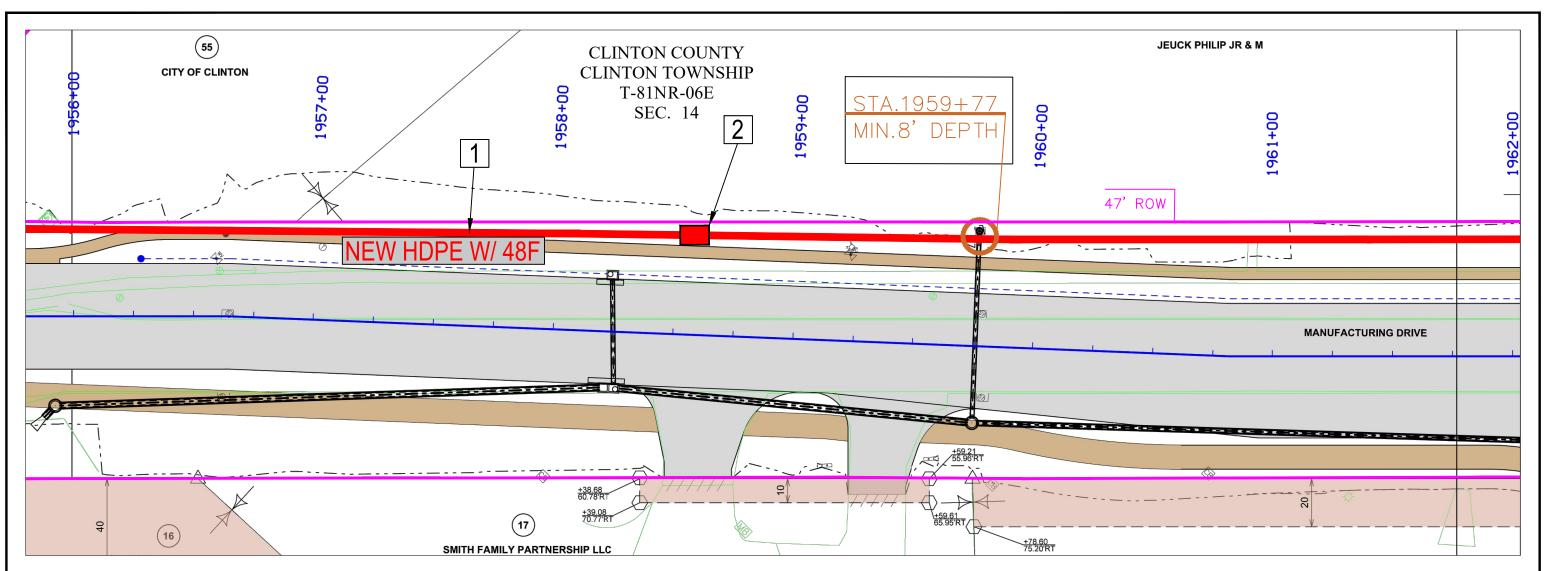
PROPOSED ICN DUCT TO BE ABANDONED

RIGHT-OF-WAY

EXISTING ICN HANDHOLE

PROPOSED ICN HANDHOLE

: 23230501 LINK NAME: 903 (4F)



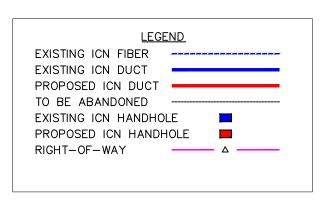
- 1. CONTINUE 1.25-IN HDPE/CABLE PLACEMENT
- 2. STA. 1958+25: PLACE 24x36x30 HANDHOLE WITH LID AT GRADE. (ASSIST HANDHOLE)

CONDUIT NOTES:

- HDPE SHALL BE ORANGE SMOOTH WALL SDR 13.5, MINIMUM 1.25-IN
- SEE ENGINEERING PLANS FOR SPECIAL DEPTH REQUIREMENTS AND ALL OTHER AREAS PLACE 36-TO-42 INCHES DEEP..
- PULL HDPE INTO HANDHOLE PER TYPICAL DRAWING
- OVERALL TOTAL NEW HDPE 6100-FT & UTILIZE A TOTAL OF 114-FT OF EXISTING HDPE

CABLE NOTES:

- PULL THROUGH ONE NEW 48 ARMORED CABLE FROM END TO END. LEAVE 100-FT COILS IN
- EACH SPLICE POINT HANDHOLES AND 50-FT COILS IN ASSIST HANDHOLES.

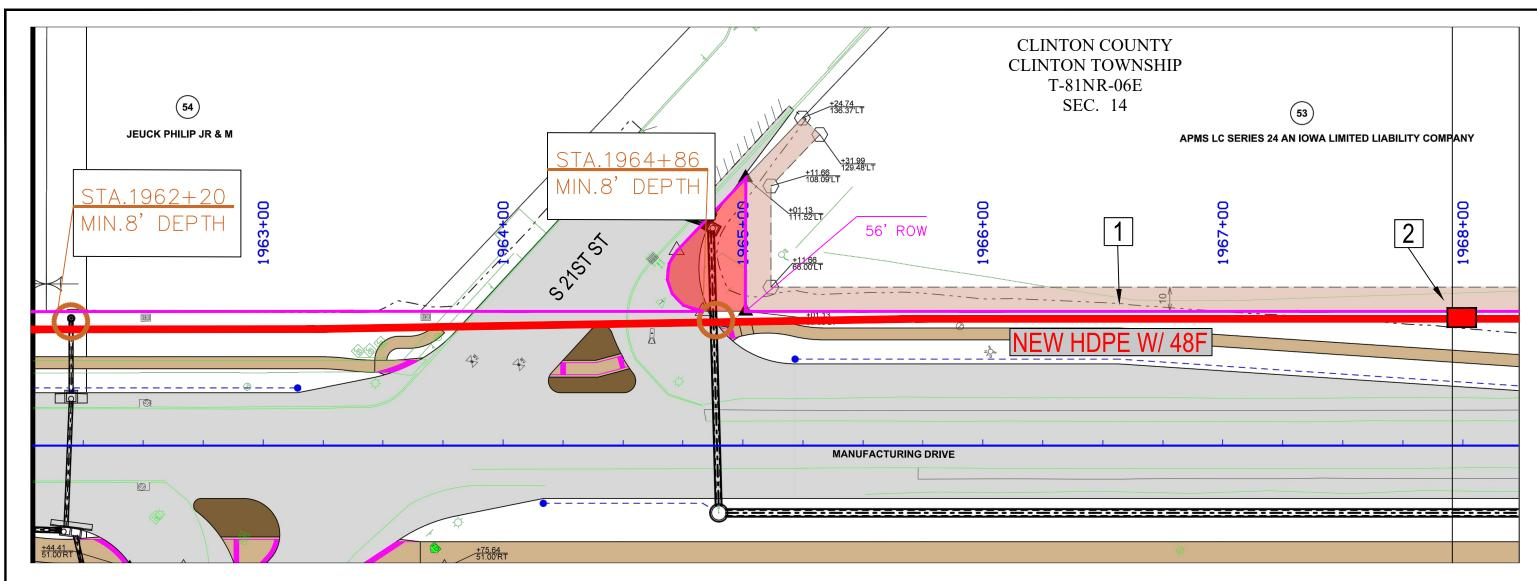








			RELOCATION MANUFACTO			***************************************
	1	ICN CABLE RELO		9-22-23	IOWA COMMUNICATION	ONS NETWORK
	2				400 EAST 14TH S	
	3				GRIMES STATE OFFICE DES MOINES, IOWA	
	4				ICN © 2023, COPY WITH	
٦	SCAL	E: 1" = 100'	SIZE: 11 x 17	CONSTRUCTION		PAGE 4 OF 11



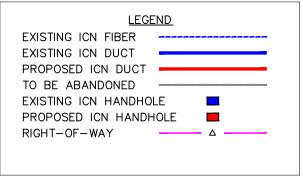
- 1. CONTINUE 1.25-IN HDPE/CABLE PLACEMENT
- 2. STA. 1968+00: PLACE 24x36x30 HANDHOLE WITH LID AT GRADE. (ASSIST HANDHOLE)

CONDUIT NOTES:

- HDPE SHALL BE ORANGE SMOOTH WALL SDR 13.5, MINIMUM 1.25-IN
- SEE ENGINEERING PLANS FOR SPECIAL DEPTH REQUIREMENTS AND ALL OTHER AREAS PLACE 36-TO-42 INCHES DEEP..
- PULL HDPE INTO HANDHOLE PER TYPICAL DRAWING
- OVERALL TOTAL NEW HDPE 6100-FT & UTILIZE A TOTAL OF 114-FT OF EXISTING HDPE

CABLE NOTES:

• PULL THROUGH ONE NEW 48 ARMORED CABLE FROM END TO END. LEAVE 100-FT COILS IN EACH SPLICE POINT HANDHOLES AND 50-FT COILS IN ASSIST HANDHOLES.

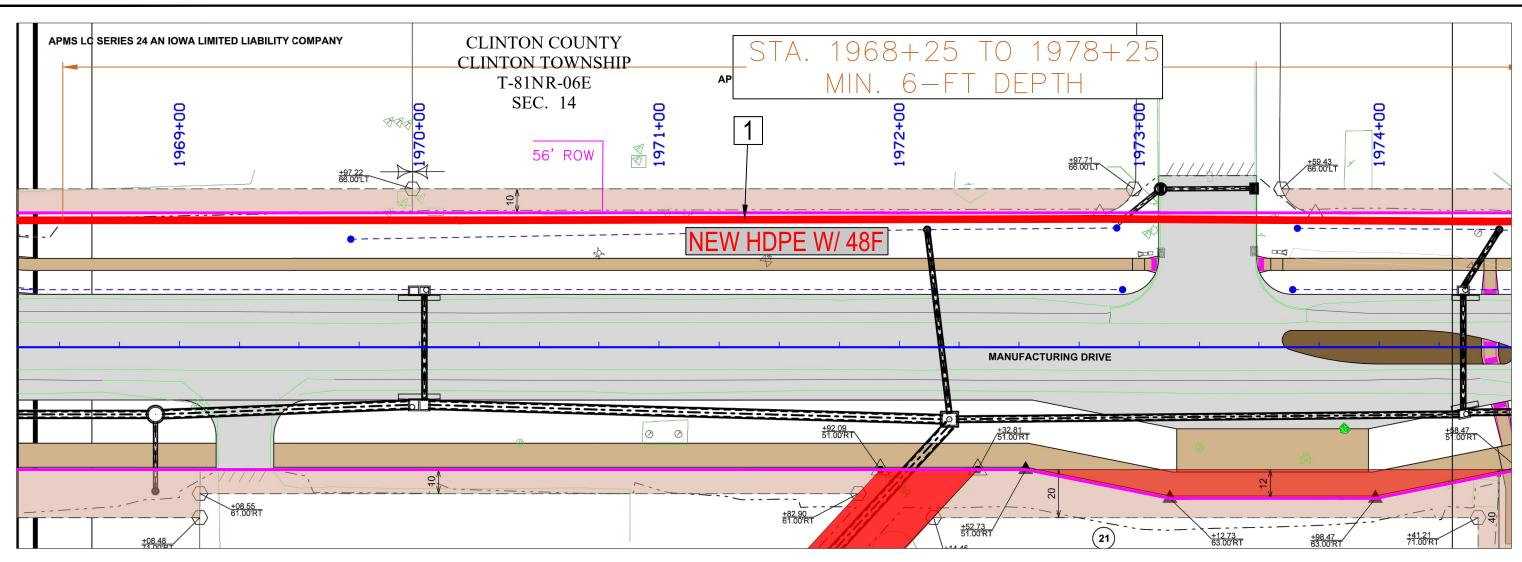








			RELOCATION MANUFACTO			*************
	1	ICN CABLE RELO		9-22-23	IOWA COMMUNICATI	ONS NETWORK
	2				400 EAST 14TH S	
	3				GRIMES STATE OFFIC DES MOINES, IOW	
	4				ICN © 2023, COPY WITH	
5	SCALE	E: 1" = 100'	SIZE: 11 x 17	CONSTRUCTION		PAGE 5 OF 11



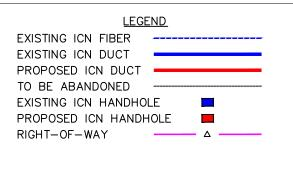
1. CONTINUE 1.25-IN HDPE/CABLE PLACEMENT

CONDUIT NOTES:

- HDPE SHALL BE ORANGE SMOOTH WALL SDR 13.5, MINIMUM 1.25-IN
- SEE ENGINEERING PLANS FOR SPECIAL DEPTH REQUIREMENTS AND ALL OTHER AREAS PLACE 36-TO-42 INCHES DEEP..
- PULL HDPE INTO HANDHOLE PER TYPICAL DRAWING
- OVERALL TOTAL NEW HDPE 6100-FT & UTILIZE A TOTAL OF 114-FT OF EXISTING HDPE

CABLE NOTES:

• PULL THROUGH ONE NEW 48 ARMORED CABLE FROM END TO END. LEAVE 100-FT COILS IN EACH SPLICE POINT HANDHOLES AND 50-FT COILS IN ASSIST HANDHOLES.

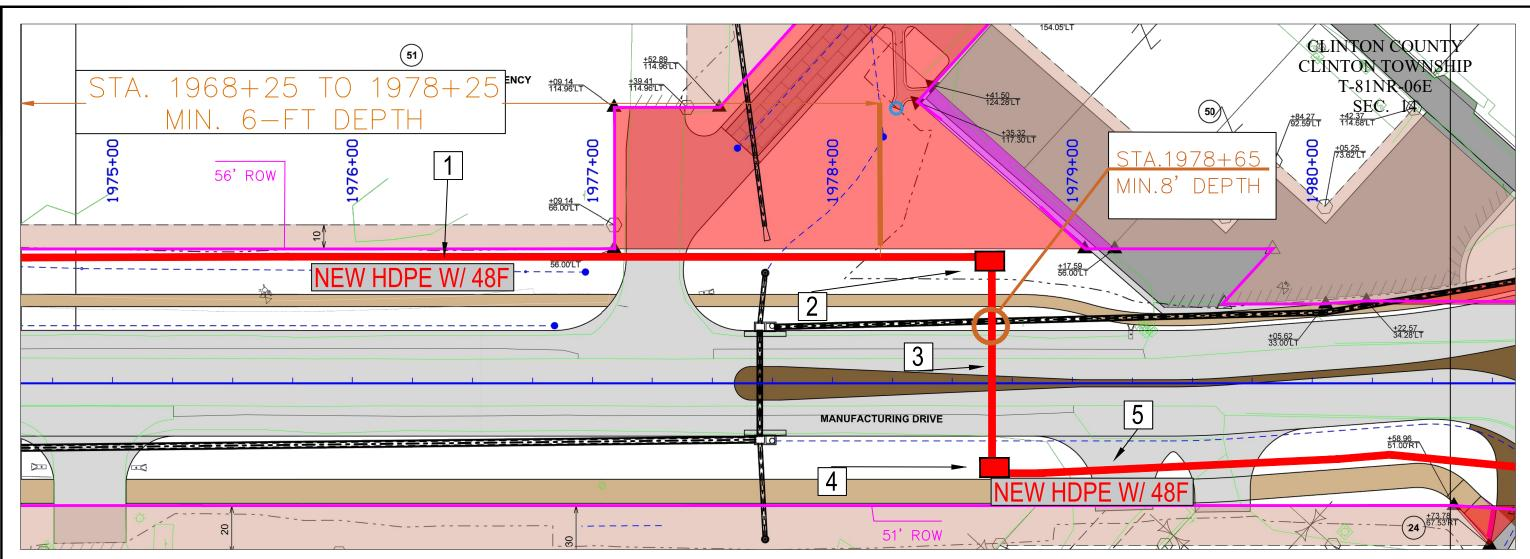








ICN	CABLE F	RELOCATION				
CLI	NTON - I	ITON — MANUFACTORING DR				
1	ICN CA	BLE RELO	9-22-23	IOWA COMMUNICATI	ONS NETWORK	
2				400 EAST 14TH S		
3				GRIMES STATE OFFIC DES MOINES, IOW		
4				ICN © 2023, COPY WITH		
SCAL	E: 1" = 100'	SIZE: 11 x 17	CONSTRUCTION		PAGE 6 OF 11	



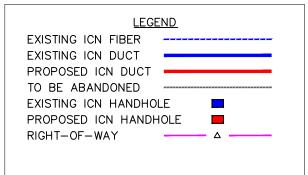
- CONTINUE 1.25-IN HDPE/CABLE PLACEMENT
- STA. 1978+65 (WEST): PLACE 24x36x30 HANDHOLE WITH LID AT GRADE. (ASSIST HANDHOLE)
- STA. 1978+65: (WEST) DIRECTIONALLY BORE TO 1978+65 (EAST) SIDE OF MANUFACTURING DR.
- STA. 1978+65: (EAST) PLACE 24X36X30 HANDHOLE WITH LID AT GRADE SET MARKER (ASSIST HH)
- CONTINUE 1.25-IN HDPE/CABLE PLACEMENT

CONDUIT NOTES:

- HDPE SHALL BE ORANGE SMOOTH WALL SDR 13.5, MINIMUM 1.25-IN
- SEE ENGINEERING PLANS FOR SPECIAL DEPTH REQUIREMENTS AND ALL OTHER AREAS PLACE 36-TO-42 INCHES DEEP ..
- PULL HDPE INTO HANDHOLE PER TYPICAL DRAWING
- OVERALL TOTAL NEW HDPE 6100-FT & UTILIZE A TOTAL OF 114-FT OF EXISTING HDPE

CABLE NOTES:

- PULL THROUGH ONE NEW 48 ARMORED CABLE FROM END TO END. LEAVE 100-FT COILS IN
- EACH SPLICE POINT HANDHOLES AND 50-FT COILS IN ASSIST HANDHOLES.







CONSTRUCTION DOCUMENT

1-800-292-8989

ICN CABLE RELOCATION CLINTON - MANUFACTORING DR

ICN CABLE RELO 9-22-23

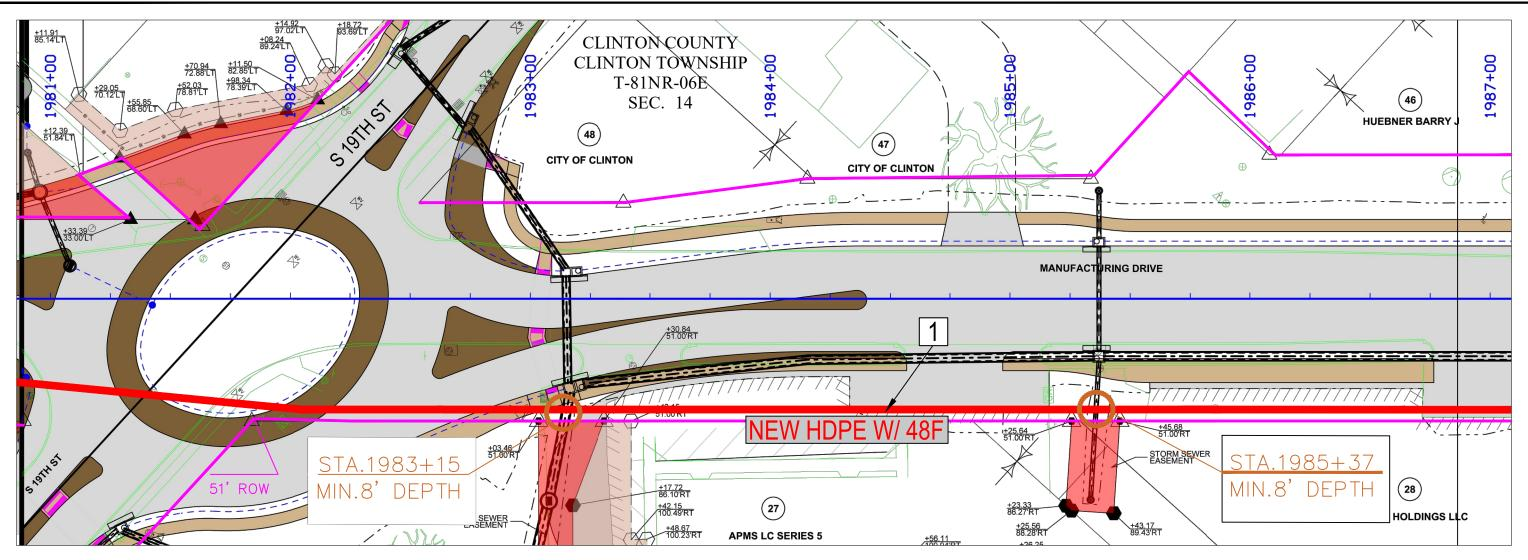
IOWA COMMUNICATIONS NETWORK 400 EAST 14TH STREET GRIMES STATE OFFICE BUILDING DES MOINES, IOWA 50319

FILE: R:\OSP PROJECTS\HARRIS\Clinton County\23230501 - Manufacturing Dr From HWY 30 To College Ave - Clinton\ICN RELO PLANS\23230501 - Construction Plans.dwg

OSP PROJECT LOG #: 23230501

LINK NAME: 903 (4F)

SCALE: 1" = 100' SIZE: 11 x 17 CONSTRUCTION



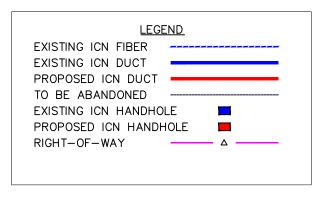
1. CONTINUE 1.25-IN HDPE/CABLE PLACEMENT

CONDUIT NOTES:

- HDPE SHALL BE ORANGE SMOOTH WALL SDR 13.5, MINIMUM 1.25-IN
- SEE ENGINEERING PLANS FOR SPECIAL DEPTH REQUIREMENTS AND ALL OTHER AREAS PLACE 36-TO-42 INCHES DEEP ..
- PULL HDPE INTO HANDHOLE PER TYPICAL DRAWING
- OVERALL TOTAL NEW HDPE 6100-FT & UTILIZE A TOTAL OF 114-FT OF EXISTING HDPE

CABLE NOTES:

• PULL THROUGH ONE NEW 48 ARMORED CABLE FROM END TO END. LEAVE 100-FT COILS IN EACH SPLICE POINT HANDHOLES AND 50-FT COILS IN ASSIST HANDHOLES.

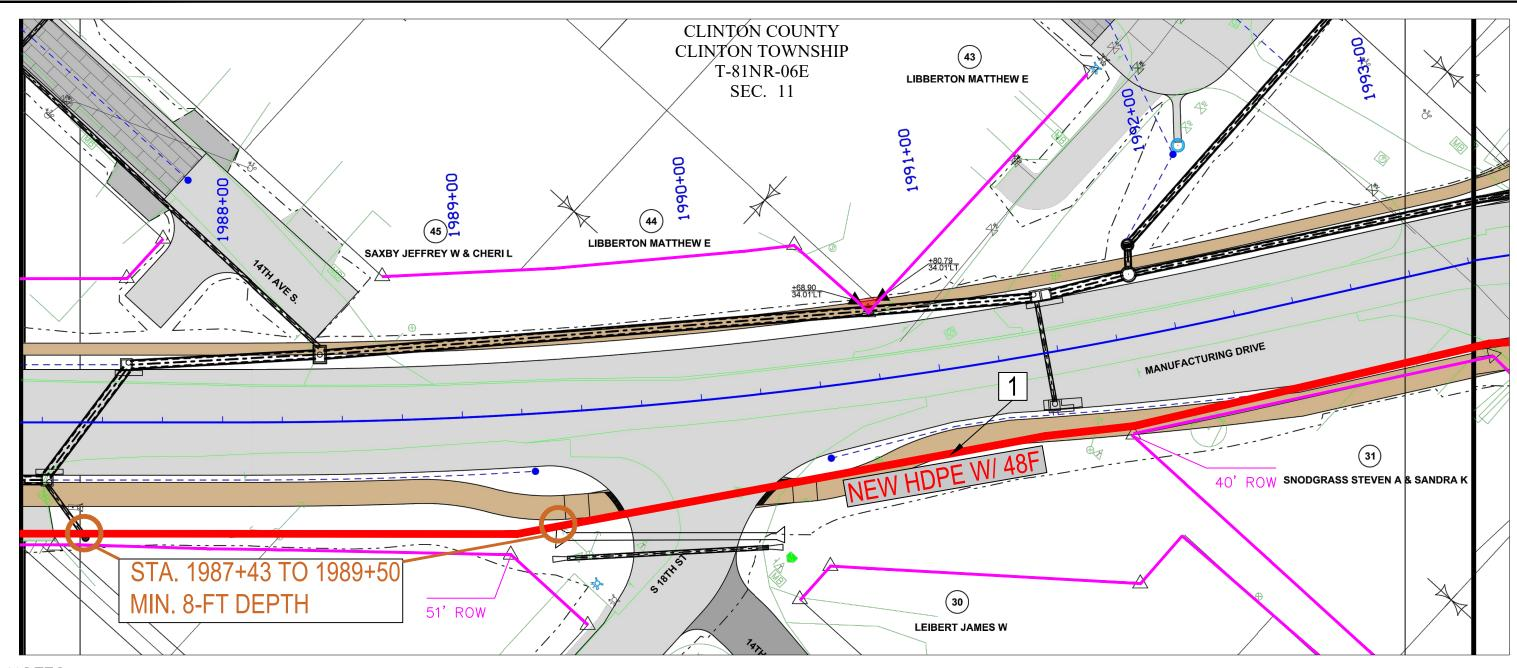








	SCAL	E: 1" = 100'	SIZE: 11 x 17	CONSTRUCTION	· ·	PAGE 7 OF 11
	4				ICN © 2023, COPY WITH	
ı	3				GRIMES STATE OFFIC DES MOINES, IOW	
	2				400 EAST 14TH S	
	1	ICN CA	BLE RELO	9-22-23	IOWA COMMUNICATI	ONS NETWORK
	ICN CABLE RELOCATION CLINTON - MANUFACTORING DR					



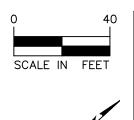
1. CONTINUE 1.25-IN HDPE/CABLE PLACEMENT

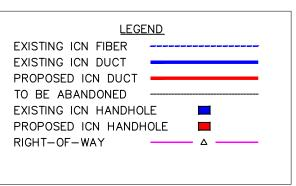
CONDUIT NOTES:

- HDPE SHALL BE ORANGE SMOOTH WALL SDR 13.5, MINIMUM 1.25-IN
- SEE ENGINEERING PLANS FOR SPECIAL DEPTH REQUIREMENTS AND ALL OTHER AREAS PLACE 36-TO-42 INCHES DEEP..
- PULL HDPE INTO HANDHOLE PER TYPICAL DRAWING
- OVERALL TOTAL NEW HDPE 6100-FT & UTILIZE A TOTAL OF 114-FT OF EXISTING HDPE

CABLE NOTES:

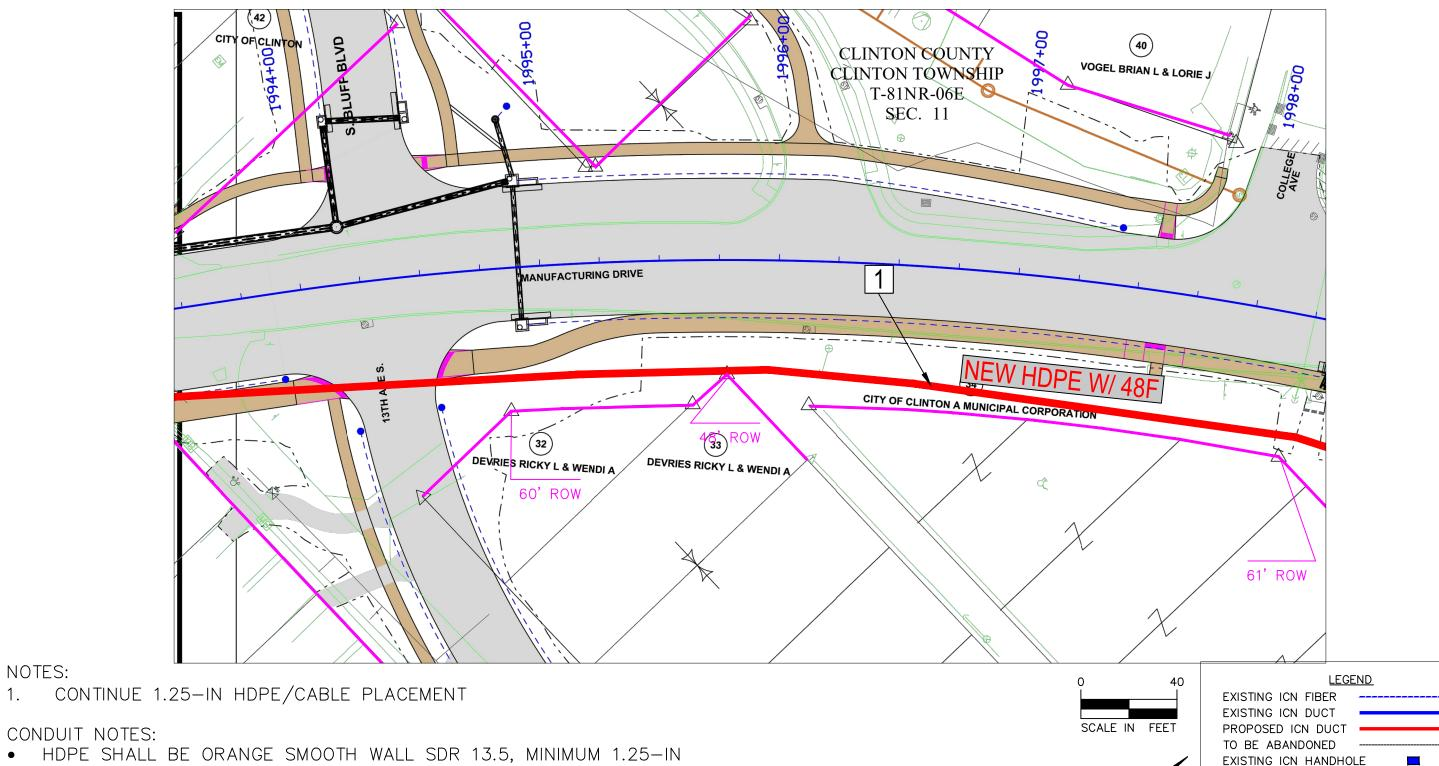
• PULL THROUGH ONE NEW 48 ARMORED CABLE FROM END TO END. LEAVE 100-FT COILS IN EACH SPLICE POINT HANDHOLES AND 50-FT COILS IN ASSIST HANDHOLES.







			RELOCATION MANUFACTO			*************
	1	ICN CABLE RELO		9-22-23	IOWA COMMUNICATIONS NETWORK	
	2				400 EAST 14TH S	
-3	3				GRIMES STATE OFFICE BUILDING DES MOINES, IOWA 50319	
	4				ICN © 2023, COPY WITH PERMISSION	
S	SCALE: 1" = 100' SIZE: 11 x 17		CONSTRUCTION		PAGE 9 OF 11	



CONDUIT NOTES:

NOTES:

- HDPE SHALL BE ORANGE SMOOTH WALL SDR 13.5, MINIMUM 1.25-IN
- SEE ENGINEERING PLANS FOR SPECIAL DEPTH REQUIREMENTS AND ALL OTHER AREAS PLACE 36-TO-42 INCHES DEEP ..
- PULL HDPE INTO HANDHOLE PER TYPICAL DRAWING
- OVERALL TOTAL NEW HDPE 6100-FT & UTILIZE A TOTAL OF 114-FT OF EXISTING HDPE

CABLE NOTES:

• PULL THROUGH ONE NEW 48 ARMORED CABLE FROM END TO END. LEAVE 100-FT COILS IN EACH SPLICE POINT HANDHOLES AND 50-FT COILS IN ASSIST HANDHOLES.



ICN	CABLE RELOCATION				
CLI	NTON - MANUFACTO	RING DR			
1	ICN CABLE RELO	9-22-23	IOWA COMMUNICATIONS NETWOR		
2			400 EAST 14TH STREET		
3			GRIMES STATE OFFICE BUILDING DES MOINES, IOWA 50319		
4			ICN © 2023, COPY WITH PERMISSION		
SCAL	E: 1" = 100' SIZE: 11 x 17	CONSTRUCTION	PAGE 10 OF 11		

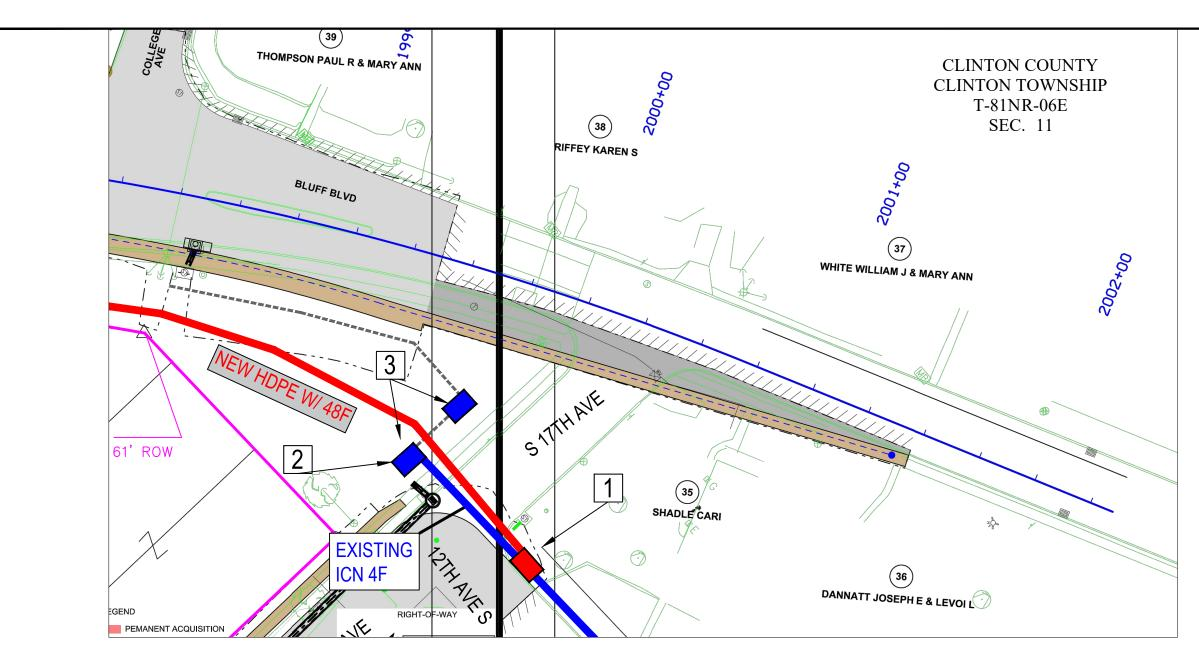
CONSTRUCTION DOCUMENT

PROPOSED ICN HANDHOLE

RIGHT-OF-WAY

FILE: R:\OSP PROJECTS\HARRIS\Clinton County\23230501 - Manufacturing Dr From HWY 30 To College Ave - Clinton\ICN RELO PLANS\23230501 - Construction Plans.dwg

OSP PROJECT LOG #: 23230501 LINK NAME: 903 (4F)



- STA. 2000+55: PLACE 24x36x30 HANDHOLE WITH LID AT GRADE OVER EXIST. DUCT. JUST WEST OF DRIVEWAY BY ICN SIGN. EXISTING DUCT TO BE RING CUT AND OPENED UP. (SPLICE POINT)
- EXISTING ICN HANDHOLE (ALREADY AT GRADE) NIGHT OF SPLICE, THE ICN 4F (CABLE SEQ # 3822) WILL BE CUT FREE AND PULLED THROUGH EXIST. DUCT TO NEW HANDHOLE (1) FOR SPLICE TAIL.
- 3. TWO EXISTING ICN HANDHOLES TO BE REMOVED & BACKFILLED AFTER SPLICE.

CONDUIT NOTES:

- HDPE SHALL BE ORANGE SMOOTH WALL SDR 13.5, MINIMUM 1.25-IN
- SEE ENGINEERING PLANS FOR SPECIAL DEPTH REQUIREMENTS AND ALL OTHER AREAS PLACE 36-TO-42 INCHES DEEP ..
- PULL HDPE INTO HANDHOLE PER TYPICAL DRAWING
- OVERALL TOTAL NEW HDPE 6100-FT & UTILIZE A TOTAL OF 114-FT OF EXISTING HDPE

CABLE NOTES:

 PULL THROUGH ONE NEW 48 ARMORED CABLE FROM END TO END. LEAVE 100-FT COILS IN EACH SPLICE POINT HANDHOLES AND 50-FT COILS IN ASSIST HANDHOLES.



SCALE IN FEET

CONSTRUCTION DOCUMENT ICN CABLE RELOCATION CLINTON - MANUFACTORING DR ICN CABLE RELO

EXISTING ICN FIBER EXISTING ICN DUCT

PROPOSED ICN DUCT TO BE ABANDONED

RIGHT-OF-WAY

EXISTING ICN HANDHOLE

PROPOSED ICN HANDHOLE

LINK NAME: 903 (4F)

IOWA COMMUNICATIONS NETWORK 400 EAST 14TH STREET GRIMES STATE OFFICE BUILDING DES MOINES, IOWA 50319
ICN © 2023, COPY WITH PERMISSION SCALE: 1" = 100' SIZE: 11 x 17 CONSTRUCTION

OSP PROJECT LOG #: 23230501

FILE: R:\OSP_PROJECTS\HARRIS\Clinton_County\23230501 - Manufacturing_Dr_From_HWY_30_To_College_Ave_- Clinton\ICN_RELO_PLANS\23230501 - Construction_Plans.dwg

LEGEND